INSTALLATION INSTRUCTIONS



C4 DASH LIGHT

- · Use the Super bright reflex Lens C4 modules.
- · Small size and fully waterproof design, Only 1 inch thick.
- · The T-shaped Bolt Mount And Standard Screw Mount Optional.
- Internal self-contained electronics.
- · Bulit-in 26 selectable flash patterns.
- · A variety of sizes optional.
- · Unique design of shrapnel, Easy to maintenance.
- · Aluminum enclosure, to ensure good cooling effect.
- 10-33 VDC



Installation

Wirina

If choose the side block MA, You can directly use the side block 2 to install the light bar by screws.



Side block: MA

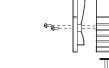
Side block: MB

If choose the side block MB, you can use the T-screw to Installation the light bar at the bottom.






Side block optional



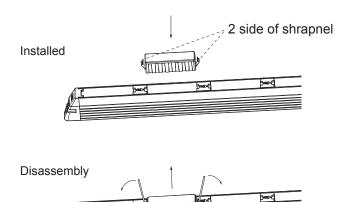


T-screw from the two side sliding into



Warning: Don't look directly into the LEDs, while in operation. May cause momentary blind ness and/or eye damage

Unique shrapnel



Flash Patterns

12. Mega ALL

0. Signal R/L
1. Double R/L
2. Quad R/L
3. Quint R/L
4. Mega R/L
5. Ultra R/L
6. Single-quad R/L
7. Single H/L
8. Single ALL
9. Double ALL
10. Quad ALL
11. Quint ALL

25. random

13. Ultra ALL

14. Single-quad ALL

16. Steady 2 (califonia)

15. Single H/L ALL

17. Steady 4 ALL

18. Whirl R

19. Whirl L

20. Whirl R/L

21. Single split H

24. Single split

22. Single split in/out

23. Single split H in/out